

Igniting
Digital
Possibilities.

# Drag & Drop Content Management For Drupal Websites

Aaron Couch Chris O'Donnell



# **Speakers**



Aaron Couch - Dir. of Technology



Chris O'Donnell - Digital Strategist



# Please abide by our Code of Conduct

All attendees, speakers, sponsors, and volunteers at our conference are required to agree with the our code of conduct.

We do not tolerate harassment of conference participants in any form.



# Code of Conduct Contacts

#florida Drupal Slack channel

Or

email info@fldrupalcamp.org



AmyJune Hineline 831-406-1130



Mike Anello 321-396-2340



# **Contribution Day**

Saturday, February 20, 2021 12:00pm - 3:30pm

First-time contributor workshop • Mentored contribution • General contribution

**#DrupalContributions** 



# **Contribution Day**

Saturday, February 20, 2021 12:00pm - 3:30pm

#### **Planned Workshops**

- First-time contributor workshop
- Introduction to Merge Requests
- Mentored Tooling

#### **Planned Initiatives**

- Olivero Theme
- SimplyTest
- Drupal Recipes

https://www.fldrupal.camp/conference/contribution-day



#### Who is Promet?

- Founded in 2003, we are a full service web design and development agency with a passion for Drupal, WordPress and open source solutions.
- **Headquartered in Chicago**, we attract talent from around the world, and are adept at leveraging the technologies that drive collaborative excellence.
- Our dedicated support team offers full coverage 24/7.
- We have launched hundreds of Drupal sites since 2009.





#### **Thesis**

- Organizations often have complex data models that do not fit into SAAS solutions such as WIX or Squarespace
- Content creators often like the drag and drop editing interfaces on WIX or Squarespace like services
- Organizations need to maintain control of brand presentation online while providing editors flexibility on content creation
- Open source provides the best values, features, outcomes
- Drupal can provide best of both worlds
  - Bespoke content models
  - Drag and Drop content creation
  - Brand governance and consistency



#### **Our Example**

We are going to show our strategy for achieving this value using:

- Emulsify
  - Component Driven theme
- Provus
  - Our Drupal kickstarter with reusable components



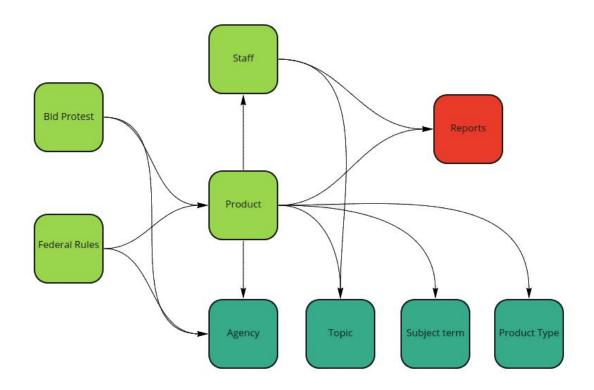
## **Organizational Needs**

- Improve digital services
- Push more transactions / interactions online
- Do more with less
- Meet increasingly high customer expectations
- React to changes quickly
- Make sure right constraints are in place on website to protect brand
- Create Once Publish Everywhere (COPE)





# Some organizations are totally unique





## **Agencies with Similar Mandate can be Different**





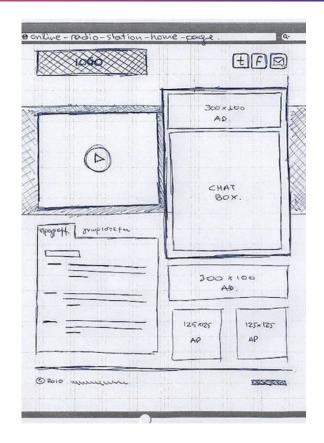
- Parking in Philadelphia has its own agency
- Parking in NYC managed by DOT



#### We put the same "things" in most sites

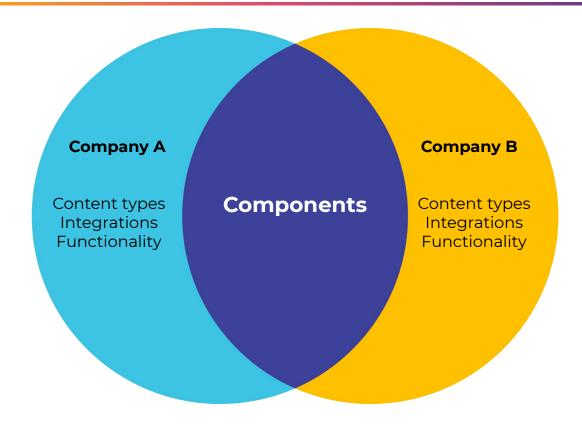
- Media galleries
- Lists of content
- Cards
- Search
- Maps
- Social media

We can call these "components"



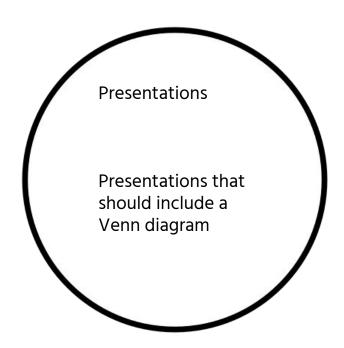


# **Overlap**





# **Obligatory**



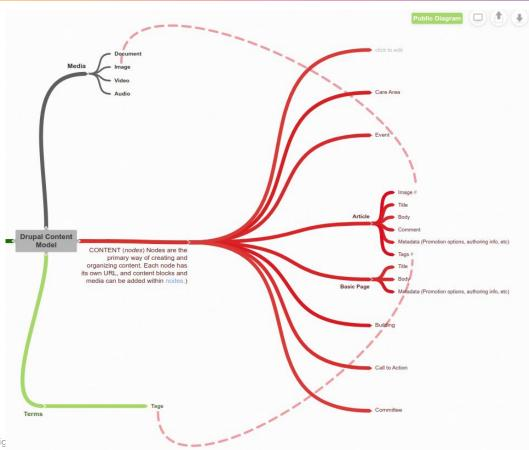


#### The Ideal

- Flexible content model that fit industry needs
- Reusable components and features
  - Components that can be ready at the start of a project
  - Components that are easily "themable" for organizational brand
  - Components that can easily utilize bespoke content models

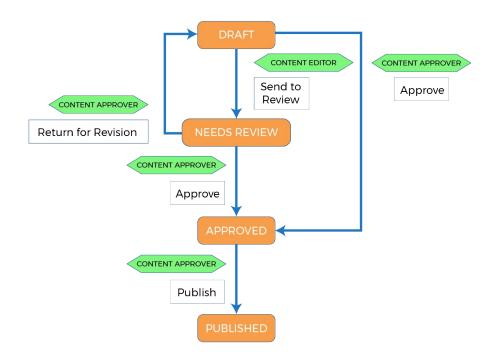


# **Drupal is Great at Content Modeling**





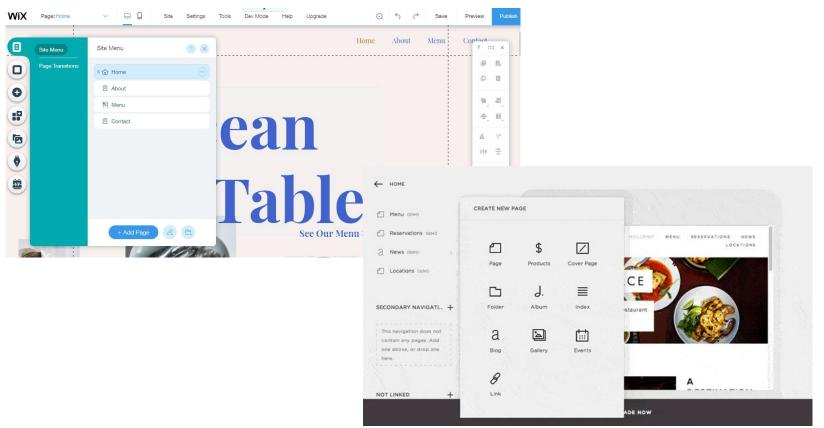
#### **Drupal is Great at Users and Workflows**



Different organizations have different needs for content access



# **Click-together Websites Save Time and \$**





# **Click-together Empower Users**

[images of Wix, godaddy]



## **Drupal Can Do Both**

Drupal's CMS features combined with Layout Builder and Component Driven Theming deliver a Wix or Squarespace like site building experience.





# **Our Approach**

Emulsify

Library of Flexible Blocks

Layout Builder

Provus "kickstarter"





# **Emulsify**

Drupal 8+ (and Wordpress) Starter theme

Storybook component library

Supports both Twig and React components





## **Component Driven Theming**

#### The problem:

- Brittle CSS and JS
  - Selectors tied to context (where we put it on the page)
  - Selectors tied to backend (paragraphs vs views vs blocks)
- "Theming for the page design"
  - Globals are an anti-pattern
  - What happens when we want to do something the designer didn't desig
- Can't re-use across projects
  - Theme files tied to Drupal implementation



# **Component Driven Theming**


#### The solution:

- Methodology
  - Atomic design
- Isolation
  - Styles namespaced, isolated and limited to one selector
- Tools
  - Storybook component library



#### Illustration

#### A carousel component:





#### **Traditional Drupal Theming**

#### CSS:

/scss/partials/\_paragraphs.scss

#### template:

/templates/field/field--paragraph--field-multiple-carousel-items--multiple-dis

#### Javascript:

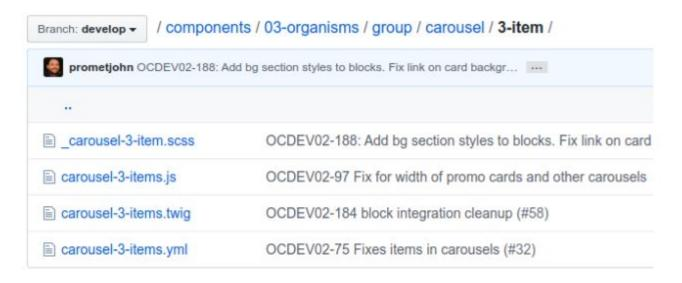
/js/theme.js

```
.paragraph--type--multiple-lists,
     .paragraph--type--iframe-tour-calendar,
      paragraph--type--multiple-display-carousel
     .paragraph--type--multiple-display,
     .paragraph--type--media-with-text,
     .paragraph_featured_news_article,
     .paragraph-featured-blog,
     .paragraph--type--link-group-4-plus-with-images,
     .paragraph--type--link-group-8-with-image.
     .paragraph--type--link-group-4-with-images,
     .paragraph--type--blog-twitter-facebook-block,
     .paragraph-feature-stats.
     .paragraph--type--feature-image-carousel,
     .paragraph--type--featured-profile-block,
     .paragraph--type--a-day-in-the-life-slider,
     .paragraph--type--featured-news,
     .paragraph -- type -- full-width - image - link,
     .paragraph-4-cta-text-blocks,
     .paragraph -- type -- short -hero,
     .paragraph -- type -- page - title - block,
     .paragraph--type--link-group-8-with-images {
      padding-top: Spadding-40;
      padding-bottom: $padding-40;
       & events vertical {
        background-color: $psu-gray-100;
         padding: Spadding-30;
     .paragraph--type--multiple-carpusel-without-image h2.carpusel-without-image--title.
     .paragraph--type--a-day-in-the-life-full h2.paragraph-title,
     .paragraph--type--quicklinks-no-images h2.paragraph-title,
     .paragraph--type--quicklinks h2.paragraph-title,
     .paragraph--type--news-twitter-facebook-block h2.paragraph-title,
     .paragraph--type--multiple-lists h2.paragraph-title,
58 .paragraph--type--multiple-display-carousel h2.paragraph-title,
```



# **Component Solution**

All of the stuff and things are in one place:





#### What Does that Look Like?

In Drupal you are just embedding:

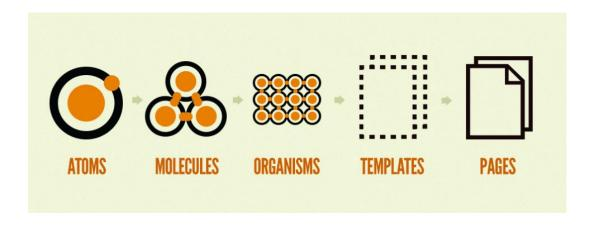
```
Branch: develop - / templates / block / block--link-group--carousel-3.html.twig
```

```
43 lines (42 sloc) 1.59 KB
     {#
  1
      * Ofile
       * Theme override to display a block.
 24
      */
     {% set group base class = 'carouse1-3' %}
     {% set section_style_class = 'section-bg-' ~ section_style %}
      <div {{ bem('block', [group_base_class, section_style_class]) }}>
      {% embed "@organisms/group/carousel/3-item/carousel-3-items.twig" with {
       carousel_heading: label,
     3 %}
```



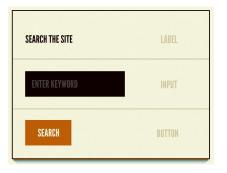
# **Atomic Design**

- Methodology for creating design systems
- http://atomicdesign.bradfrost.com/





# **Atomic Design**





atoms

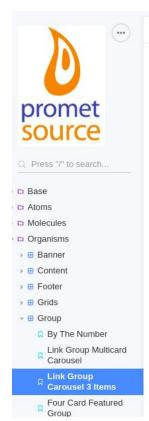
molecules



organisms



## Storybook



#### ⊕ ⊖ ⊃ □

#### LINK GROUP CAROUSEL



#### Cal Optima Recruitment 1

Lorem ipsum dolor sit amet, consectetur adipisicing elit, sed do eiusmod tempor incididunt ut labore et dolore magna aliqua. Ut enim ad minim



#### Lactation Rooms 1

Lorem ipsum dolor sit amet, consectetur adipisicing elit, sed do eiusmod tempor incididunt ut labore et dolore magna aliqua. Ut enim ad minim



#### Stimga Free OC 1

Lorem ipsum dolor sit amet, consectetur adipisicing elit, sed do eiusmod tempor incididunt ut labore et dolore magna aliqua. Ut enim ad minim



#### The New Workflow

Front-end dev creates components:





#### molecules



**ABOUT** 

**EVENTS** 

MAF

**NEWS** 

CONTACT



C

organisms



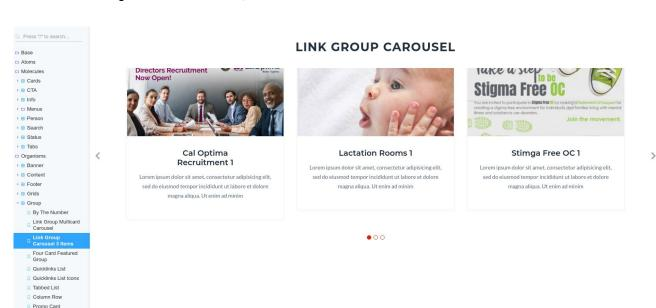
#### **New Workflow**





# **QA Right Away**

#### Accessibility and other QA outside of CMS:





## Why Emulsify?

- Component Library "setup"
- Component Library tool (storybook)





https://emulsify.info/



### What Does that Look Like?

In Drupal you are just embedding:

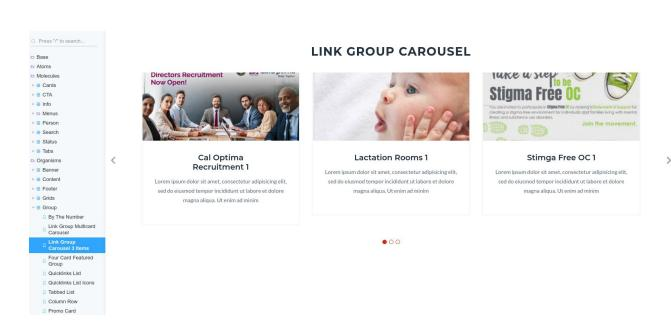
Branch: develop - / templates / block / block--link-group--carousel-3.html.twig

```
43 lines (42 sloc) 1.59 KB
     {#
      * Ofile
      * Theme override to display a block.
 24
     {% set group base class = 'carousel-3' %}
     {% set section_style_class = 'section-bg-' ~ section_style %}
     <div {{ bem('block', [group_base_class, section_style_class]) }}>
     {% embed "@organisms/group/carousel/3-item/carousel-3-items.twig" with {
       carousel_heading: label,
     3 %}
```



### What Does that Look Like?

#### Live preview in Storybook.js:

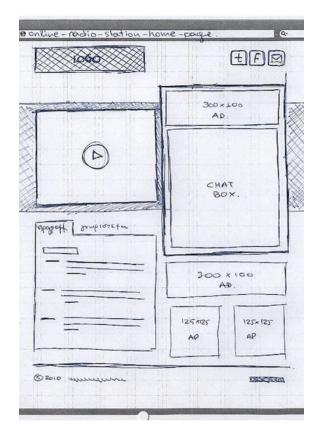




# **Drupal Implementation is Flexible**

We built components not pages

Content editors can place items in contexts that weren't designed for





# Paragraphs vs Blocks

- Blocks
  - In core, less code overhead
  - Can be applied to node edit form like paragraphs
- Paragraphs
  - Currently support better versioning
- Who cares?



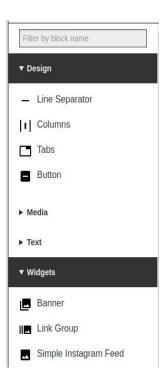
## **Consistent View Modes**

- View modes represent component type
- Applied to all content types
- Consistent field name for media types
  - Avoid "field\_staff\_image" and "field\_event\_image"



# **Layout Builder**







#### **Provus**

Open Source "kickstarter"

Packages default components with common content types and features



#### **SOUTHPORT HIGHLIGHTS**





#### **Content Model**

Alert

Alerts appear at the top of every page or selected pages.

Article

Use articles for time-sensitive content like news, press releases or blog posts.

Page

Use pages for your static content, such as an 'About us' page.

Event

Events put on or supported by the organization.

FAQ

FAQs provide a question / answer format for common questions.

Landing Page

Use Landing Pages for home pages and other landing pages.

**D** Location

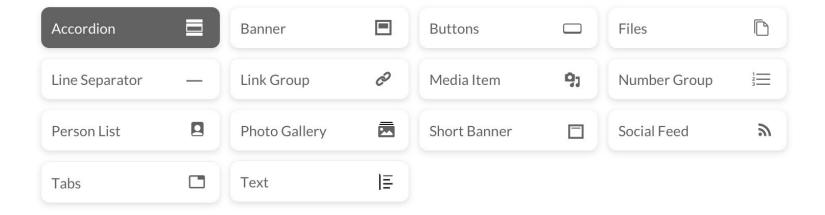
Locations are facilities, buildings, parks or other location based spaces.

Person

A staff member or member of the organization.



# **Provus Component Library**





#### **Demo**

- Pre-recorded walk through of
  - Bespoke page creation
  - Creating a new content type
  - Using new content type with list group



# **Other Examples**

Other similar projects in the Drupal community:

- <u>Site Studio</u>
- Gutenberg
- Varbase
- Others

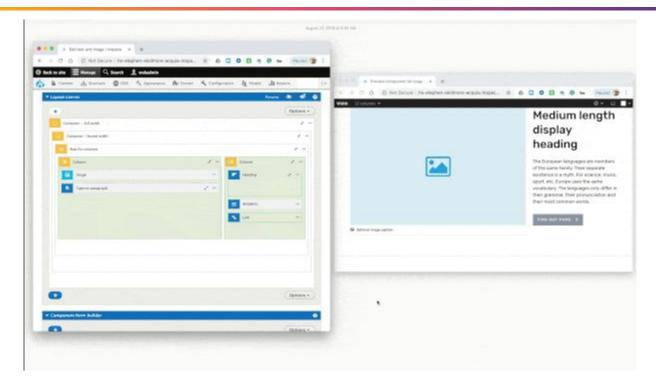


#### **Provus**

- Very close to Drupal core
- Deliver award winning designs (no editing css)
- Flexible content model
- Focus on reusable components
- Early "dev"

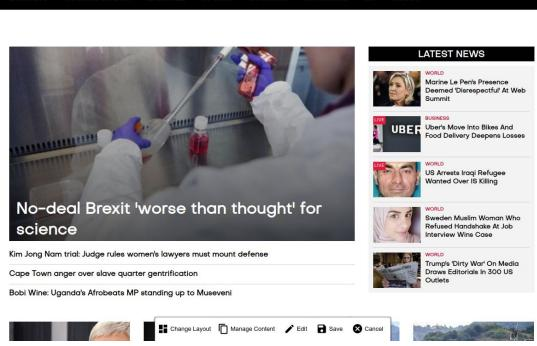


## **Site Studio**



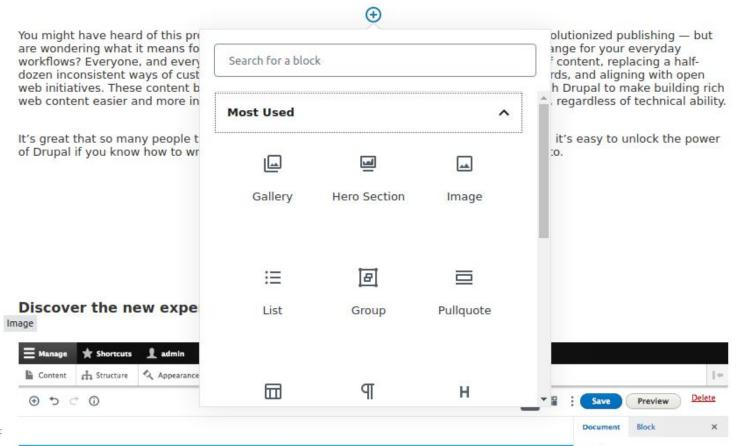


#### **Varbase**





# **Drupal Gutenberg**





#### Resources

- 🙆 Drupal Twig Slack
  - https://drupaltwig-slack.herokuapp.com
  - #storybookjs
  - #components
- List if Drupal Component Resources
  - Resources for Component Based Theming
- Provus
- Emulsify Docs
  - o <a href="https://docs.emulsify.info">https://docs.emulsify.info</a>





Aaron Couch

Chris O'Donnell

Dir. of Technology

Digital Strategist

acouch@prometsource.com

chrisod@prometsource.com

main 773.525.8255

4809 N Ravenswood Ave # 126 Chicago IL 60640

www.prometsource.com